

о.

Project Quantity

BakerSeries Gas, Roll-in [Double] Rack Oven



Model LRO2G-E Shown (Rack not included)

MODEL / RACK CAPACITY

Maximum Capacity	
18" x 26" Full-size Sheet Pans*	40
12" x 20" x 4" Hotel Pans**	40
1 Lb. Loaves of Bread	200
1 1/2 Lb. Loaves of Bread	150

* Based on 3" spacing

** Based on 6" Spacing

Short Bid Specification:

Rack oven shall be an LBC Bakery Equipment Model LRO2G-E

275,000 BTU/Hr. gas heated rotating, double rack capacity unit with; vertiflow heat exchanger; waterfall type steam generation system; 5' thick compartment insulation rated at 0" combustible wall clearance; heavy-duty rack lift and rotate system with gear driven rotation system; simple solid state controls, with digital time-temperature readouts, 5 event menu programs for time, temperature, steam, vent and blower function, 60menu program memory; an integrated hood meeting NFPA 96 and Type I & II construction standards, plus all the features listed:

STANDARD PRODUCT WARRANTY

One-Year Parts and Labor (contiguous US Including Alaska and Hawaii, Canada)

MODEL: LRO2G-E

Construction Features

- . Heavy duty stainless steel interior
- . Cooking compartment insulated with 5" thick high-temp insulation
- . Fully integrated hood with single point exhaust connection
- . Automatic, heavy-duty "B" style lift and rotate system
- . Heavy-Duty gear driven rotation system
- . Heavy-duty door with 21" x 57.5" viewing window
- . Interior door safety release mechanism
- . Accommodates two single or one double rack

Performance Features

- . 100-550 Degree F temperature range
- . Vertiflow heat exchanger uses natural draft effect for combuation air
- . Burner manifold uses inshot burners and hot surface ignition
- High volume, waterfall type steam system
- Three-point air circulation system with adjustable shutters

Self adjusting slip clutch protects operator and prevent component damage

- . Automatic rack stop and lower when door is opened
- Floor level rack loading

Integrated Hood Features and Performance

- · Meets the construction requirements of NFPA 96 & UMC requirements for Type I & II Hoods (fire systems, when required shall be by others.)
- . 20 Ga. welded stainless steel body
- 8" round collar, 2,300 FPM @ 800 CFM, 1.0"wc (roof vent not included) Hood Open Area: 16 Ft Sg., Perimeter: 11.3 Ft
- Filter Area: 3.06 Ft Sq. Filter Velocity @ 800 SCFM: 260 FPM

Controls Package

- . Standard Graphic Display Control
 - Manual or programable modes
 - · 60-programable receipes w/ 5 events per receipe
 - · Large LCD event screen for programing and oven status
 - Selectable Auto On and Auto Off
 - Cool down mode
 - . Optional PC-USB flash drive programing port

Optional LED Display Control

- . 99-Programable recipes
- . 6-Quick set receipes
- . Single Event
- Steam / Vent / Blower delay and pulse
- . Selectable Automatic Temprature Set-back





MODEL: LRO2G-E BakerSeries Gas Roll-in [Double] Rack Oven

INSTALLATION REQUIREMENT

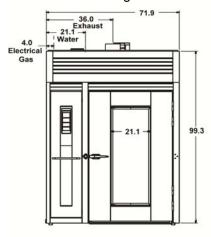
Oven ships two-piece for movement through 36" opening

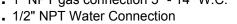
- 1" NPT gas connection 5" 14" W.C.

- 1/2" EMT electrical connections E2 208-240/120 VAC 3-Phase W/ Neutral

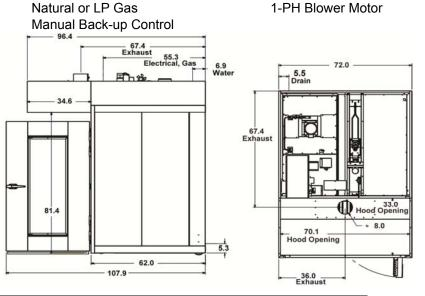
OPTIONS & ACCESSORIES

Single and Double Oven Racks **Correctional Package**





- . 3/4" NPT Vented drain
- 8" Round vent collar (consult local codes for installation requirements) Extraction ventilator not included



ľ	Model	Height x Width x	Clearance from combustible surfaces**		Weight		Ereight Class	
	Model	Depth*			Act'l	Shipping	Freight Class	
	LRO-2G	104.8" x 72.25" x 108.25"	Sides 0"	Back 0"	3380	4380	85	

* 112" ceiling clearance required for tip-up ** Noncombustible floor supported by Noncombustible structure No Buried Utilities

Ships In Two Crates 113" L x 70" W x 46" H (each)

Electrical Requirements									
					Minimum	Maximum			
		Voltage	Total kW		Circuit	Breaker			
Model	Connection			Ph	Size	Size	Water	Drain	Gas
	E	208/120 VAC/60Hz	1.8	3	15 Amp	20 Amp	1/2" NPT	3/4" NPT	1" NPT
LRO-2G		240/120 VAC/60Hz	1.8	3	15 Amp	20 Amp			275,000
LRU-2G	E1	480 VAC/60Hz	1.8	3	15 Amp	20 Amp	(9 GPM @ 40 PSI)	(210F, 1 GPM max)	BTU/Hr 5" -14"
	E2	120 VAC (for 480V)	1.5	1	15 Amp	20 Amp		er minan,	W.C

IMPORTANT: Your local water conditions may damage your LBC appliance. Failure to properly treat water may result in damage and may void your warranty. Ensure that your water supply meets these minimum water quality specification.

Parameter	Unit	Value
Alkalinity	ppm	22
Aluminum	ppb	17
Calcium	ppm	3.3
Free Chlorine Residual	ppm	0.6

anty specification.				
Parameter	Unit	Value		
Magnesium	ppm	0.65		
рН	s.u.	8.5		
Sodium	ppm	8.5		
Total Hardness	ppm	11.9		